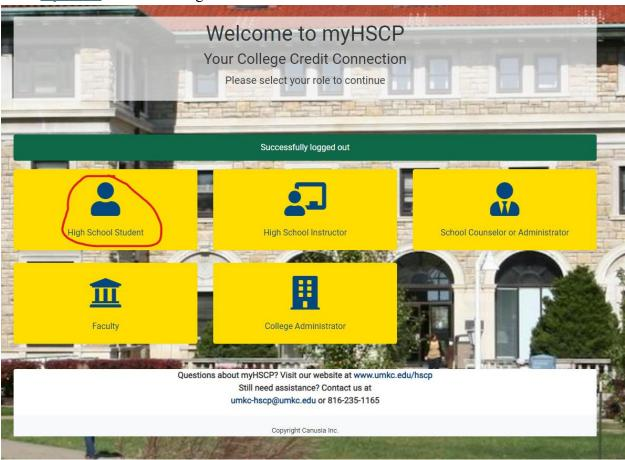
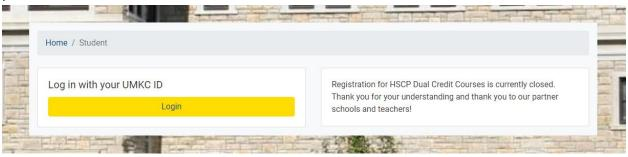
UMKC myHSCP Returning User* Enrollment

*Students who have submitted a "FutureRoo" application in Fall 2024 or later

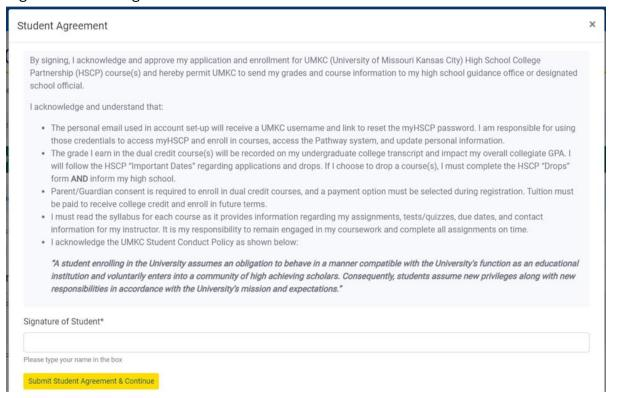
1. Go to myHSCP and select "High School Student":



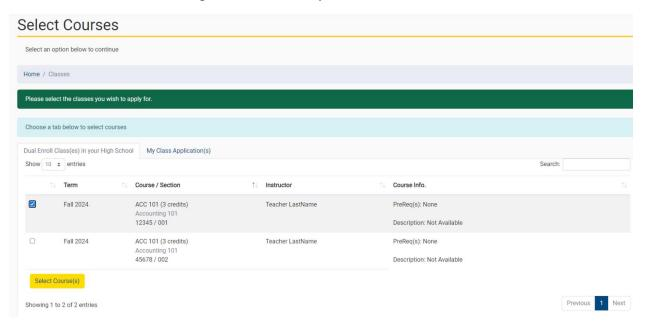
2. Select "Login" and log in with your UMKC SSO (@umsystem.edu) and password. Please visit https://passwordreset.microsoftonline.com/ if you forgot your SSO password:



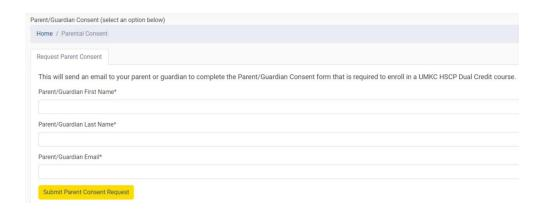
3. Sign the Student Agreement:



4. Select "Choose Courses" and pick the course(s) you wish to enroll in:



5. Once you choose your courses, fill out your parent/guardian's information for consent to enroll:



6. After your parent/guardian has completed the consent, your school administrators will approve your requests, and you will receive an email once you have been successfully enrolled:

